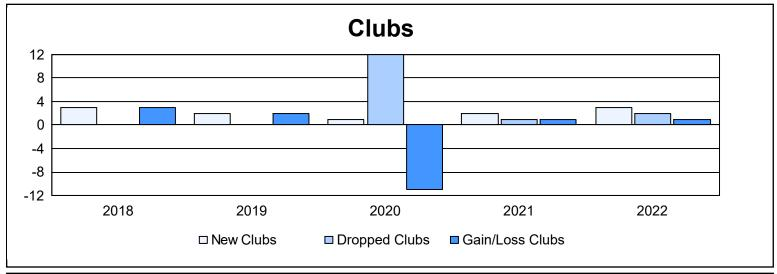
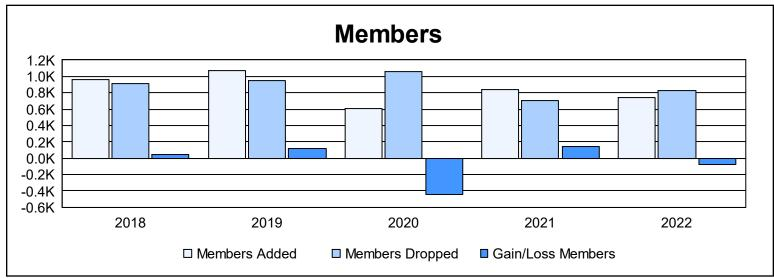
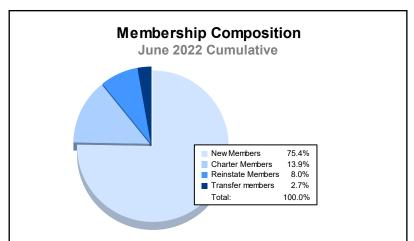
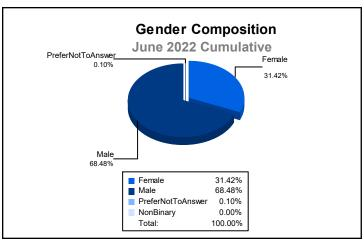
District 300 G2 As of June 2022 Cumulative

Year	New Clubs	Dropped Clubs	Gain/ Loss Clubs	New Members	Charter Members	Reinstate Members	Transfer Members	Total Member Added	Total Members Dropped	Gain/ Loss Members
2017-2018	3	0	3	815	113	16	18	962	918	44
2018-2019	2	0	2	935	89	28	20	1,072	952	120
2019-2020	1	12	-11	512	40	38	23	613	1,057	-444
2020-2021	2	1	1	721	73	32	16	842	702	140
2021-2022	3	2	1	563	104	60	20	747	827	-80
Average	2	3	-1	709	84	35	19	847	891	-44









MBR0065 Page 2 of 2 10/11/2022 7:47:45AM